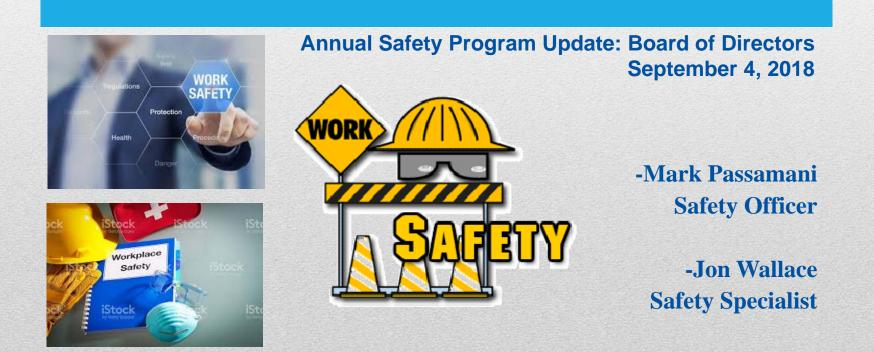
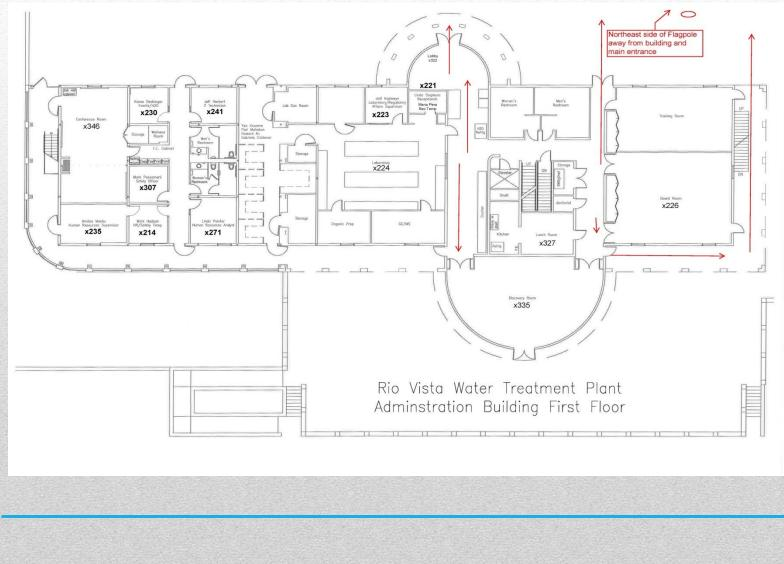
Santa Clarita Valley Water Agency Annual Safety Program Update FY 2017/18 July 1, 2017 to June 30, 2018



• Evacuation (Administration Building)



Evacuation Routes



Training Requirements and Accomplishments FY 2017/18

July 1, 2017 to June 30, 2018



Inspection Requirements (Internal and External)

Life Safety Equipment: -Eye Wash/Showers -Fire Extinguishers -Self Contained Breathing Apparatus (SCBA) -AED/CPR Units

External Inspections: -Underground Storage Tank -Cranes -Pressurized Vessels -Booster stations -Wells



Safety Training Status

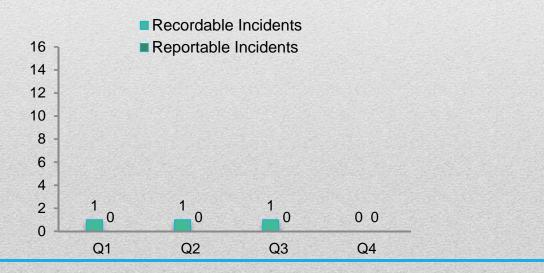
July 1, 2017 to June 30, 2018

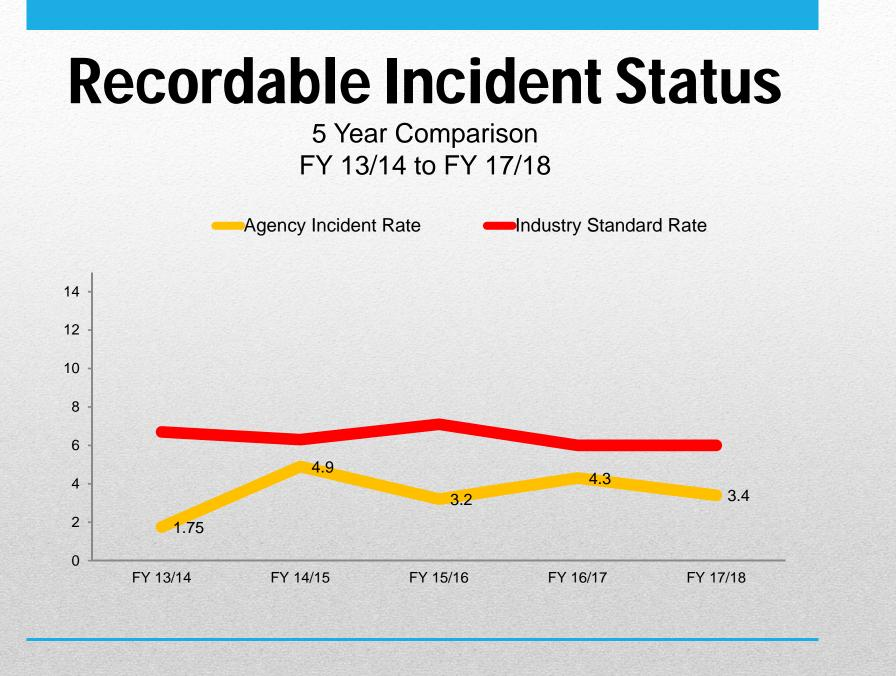


Incident Data (Recordable Injuries)

FY 2017/18 July 1, 2017 to June 30, 2018

> Recordable and Reportable Incidents





Safety Metrics - Leading Indicators

Leading Indicator	FY 16/17 Q1	FY 16/17 Q2	FY 16/17 Q3	FY 16/17 Q4	FY 17/18 Q1	FY 17/18 Q2	FY 17/18 Q3	FY 17/18 Q4
Safety Meetings: (tailgates, committee meetings; Pre- construction meetings)	17	16	17	19	16	14	38	29
Safety inspections (internal: monthly life safety equipment checks)	3	3	3	3	3	3	3	3
Safety inspections (external: Cranes, fire extinguisher service, fire alarm testing, underground storage tanks (UST)	3	4	5	5	4	5	5	5
Management Participation (Safety Committee meetings, Audits)	1	2	2	2	1	1	9	4

Safety Metrics – Lagging Indicators

Indicator/Formula	Source	Result: FY 16/17	Result: FY 17/18 Q1	Result: FY 17/18 Q2	Result: FY 17/18 Q3	Result: FY 17/18 Q4	Standard measures
Recordable Incident Rate: Total# Injuries x 200K / Hrs. Worked	Cal- OSHA	~4.3	~3.4	~3.4	~2.9	0	~6.7
Lost Workday Case (LWC) Rate: Total LWC x 200K / Hrs. Worked	Cal- OSHA	~2.5	0	~3.4	0	0	~3.0
Severity Rate: Total Lost Days x 200k/ Hrs. Worked	Cal- OSHA	~20.6	0	~110.1	0	103.9	~4.4
Experience Modifier (X-Mod)	JPIA	0.54	0.84	0.84	0.84	0.84	<1.0 ideal
Citations issued	CLWA	0	0	0	0	0	0 ideal



Safety Activities



Collaboration with Engineering and Operations:

- Safety input and reviews on current and upcoming construction projects:
- Foothill Feeder
- RV-2
- ESFP Clearwell
- ESIPS Pipeline
- ESFP Tracer Study
- Magic Mtn Phase 4 Pipeline





Safety Activities



Agency's new Safety Team:

(Mike Alvord, Ernesto Velasquez, Jon Wallace, Mark Passamani)

- Combining efforts to create a Best-in-class safety culture. Review of each division's:
 - Employee Safety and Health Manual
 - New Safety Committee
 - Incentive Plan
 - Emergency Response Manual
 - Injury Illness Prevention
 - Facility and Hazard assessments
 - Integrating safety processes within all Divisions

