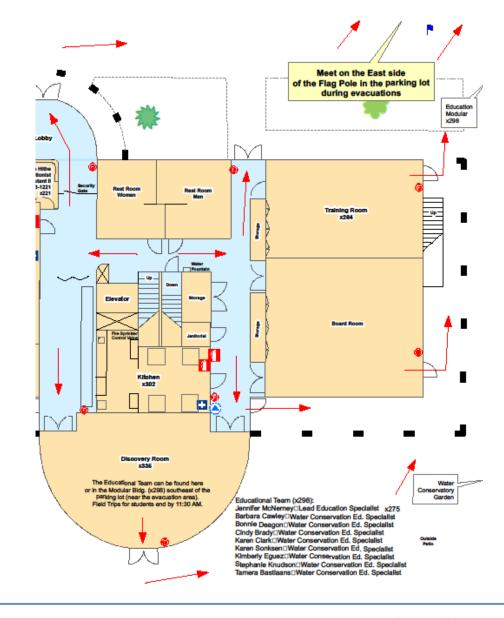


Santa Clarita Valley Water Agency Annual Safety Program Update

FY 2018/19 July 1, 2018 to June 30, 2019

> -Mark Passamani Safety Officer -Jon Wallace Safety Specialist

Evacuation Routes:





Training Requirements & Accomplishments FY 2018/19 July 1, 2018 to June 30, 2019

- Respiratory Protection
- First Aid/CPR/AED/BBP
- Fall Protection
- Asbestos Cement Pipe
- HazCom and GHS
- Traffic Control
- Competent Person and Excavation
- Ammonia Safety
- Backhoe and Forklift
- Defensive Driving









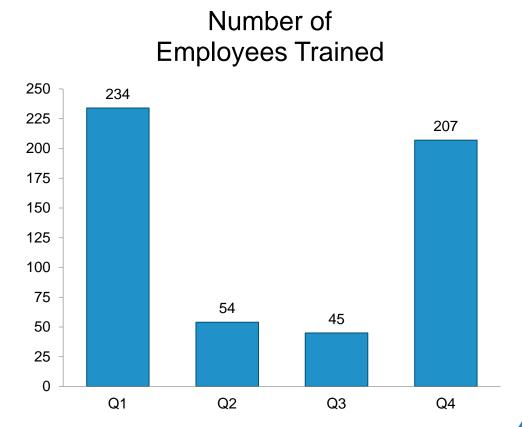




Safety Training Status

FY 2018/19 July 1, 2018 to June 30, 2019

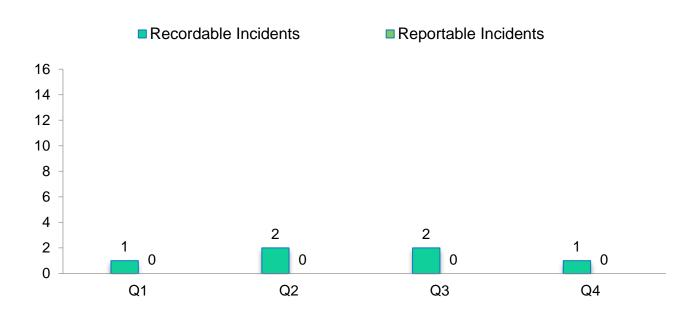




Incident Data

FY 2018/19 July 1, 2018 to June 30, 2019

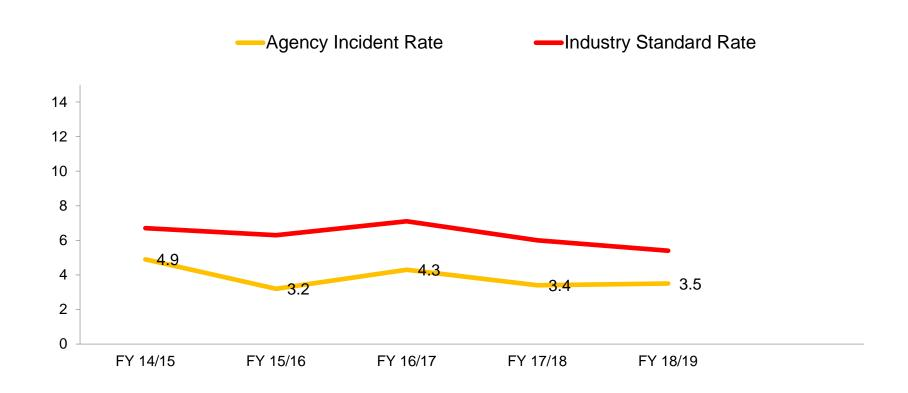
Recordable and Reportable Incidents





Recordable Incident Status

5 Year Comparison FY 14/15 to FY 18/19





Safety Metrics - Leading Indicators

Leading Indicator	FY 18/19 Q1	FY 18/19 Q2	FY 18/19 Q3	FY 18/19 Q4
Safety Meetings: (tailgates, committee meetings, Pre-construction meetings)	36	34	34	41
Safety inspections (internal: monthly life safety equipment checks)	5	3	3	3
Safety inspections (external: Cranes, fire extinguisher service, fire alarm testing, underground storage tanks)	6	6	7	7
Management Participation (Safety Committee meetings, Audits)	12	10	8	13



Safety Metrics - Lagging Indicators

Indicator/ Formula	Source	FY 18/19 Q1	FY 18/19 Q2	FY 18/19 Q3	FY 18/19 Q4	FY 18/19 Totals	Standard measures
Recordable Incident Rate Total# Injuries x 200K / Hrs. Worked	Cal-OSHA	2.0	4.8	5.2	2.0	3.5	5.4
Lost Workday Case (LWC) Rate Total LWC x 200K / Hrs. Worked	Cal-OSHA	2.0	0	0	0	0.5	~3.0
Severity Rate Total Lost Days x 200k/ Hrs. Worked	Cal-OSHA	64.3	0	0	0	22.1	~4.4
Experience Modifier (X-Mod)	JPIA	0.84	0.84	0.84	0.84	0.84	<1.0 ideal
Citations issued	SCV Water	0	0	3	0	3	0 ideal

Vehicle Safety Metrics

Indicator	FY 18/19 Q1	FY 18/19 Q2	FY 18/19 Q3	FY 18/19 Q4
Vehicle related training sessions (Quarterly Driver Observation Training Backing Safety, online training, tailgates)	3	3	2	5
DMV Pull Program	1	0	0	0
DOT Driver Program Positive drug/alcohol tests or citations	0	0	0	0
<u>Vehicle related incidents</u> (employee injuries)	1(0)	3(0)	1(0)	1(0)
Vehicle related claims	1	1	0	0



Highlights:

- Safety Suggestion Program started:
- 10 Safety Award Recipients
- Agency-wide Safety Committee created
- Sharing of best safety practices among all locations
- Increase in Management Participation
- Better than Industry average incident rate

