September 7, 2021



Santa Clarita Valley Water Agency Annual Safety Program Update

FY 2020/21 July 1, 2020 to June 30, 2021

-Mark Passamani, Environmental Health and Safety Supervisor -Joe Diaz, Emergency Preparedness & Safety Coordinator -Aaron Southard, Safety Specialist I

Training Requirements FY 2020/21 July 1, 2020 to June 30, 2021

- Heat Illness and Prevention
- Hazard Communications GHS
- Office Ergonomics
- COVID-19 Online Safety Training
- OSHA Competent Person Trench and Excavation
 Training
- AHA First Aid/CPR/AED/BBP
- Hazardous Waste Operations and Emergency Response - HAZWOPER

- OSHA Respiratory Protection Training and Fit Testing
- Hand and Power Tool Safety
- Control of Hazardous Energy-Lock Out/Tag Out
- Fleet Program Distracted Driving
- Asbestos Cement Pipe Safety Training
- Qualified Rigger and Signalperson Training



Regulatory Compliance Accomplishments FY 2020/21 July 1, 2020 to June 30, 2021

- EPA
 - AWIA- Emergency Response Plan
- CARB CA Air Resource Board
 - PERP
 - Advanced Clean Trucks Regulation
- Air Quality Management District
 - DOORS
 - LSI

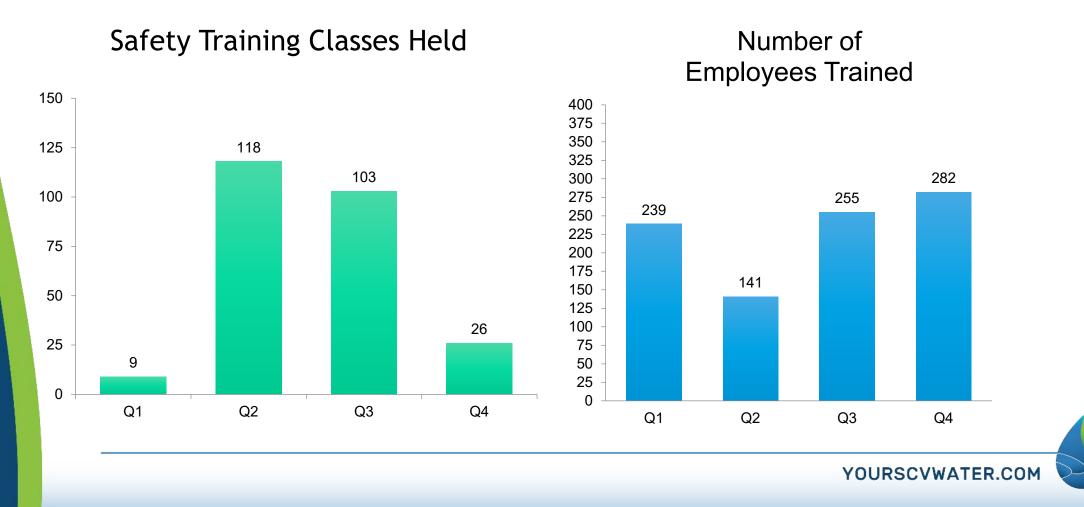


- CERS-CA Environmental Reporting System
- Los Angeles County Fire Department
 - CUPA
- FEMA Grants
 - Public Assistance (PA) reimbursements for emergency protective measures





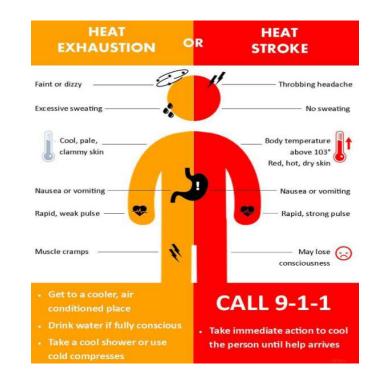
Safety Training Status FY 2020/21 July 1, 2020 to June 30, 2021



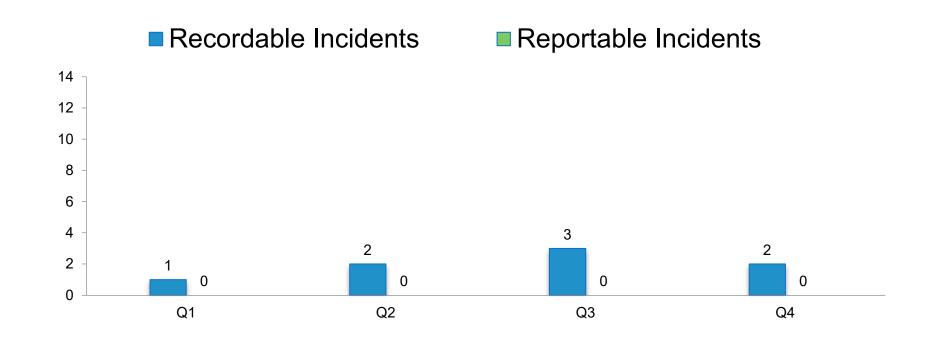
Heat Illness Prevention Plan

Mitigation Tactics

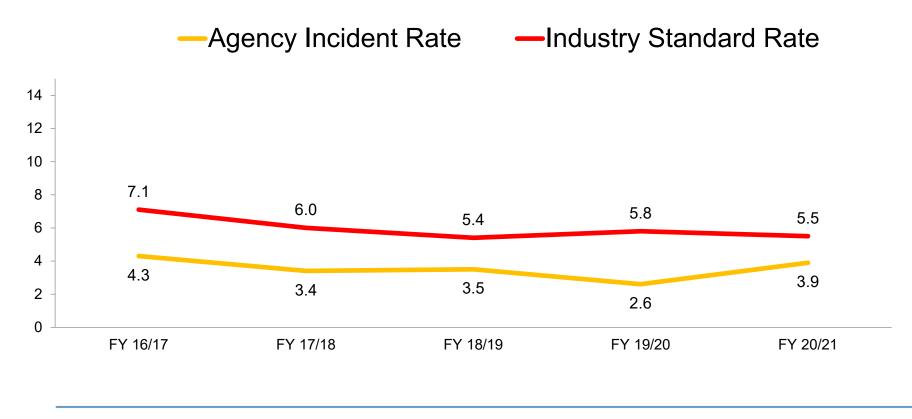
- Annual Heat Illness Prevention Training and Tailgates
- Early Start Times
- Electrolyte Drinks and Water
- Portable Shade
- Increased Number of Rest Periods
- Emails Sent on High Heat Days







Recordable Incident Status FY 15/16 to FY 20/21 5 Year Comparison



Safety Metrics - Leading Indicators

Leading Indicator	FY 20/21 Q1	FY 20/21 Q2	FY 20/21 Q3	FY 20/21 Q4	Totals		
Safety Meetings: tailgates, committee meetings, pre-construction meetings	97	91	88	79	355		
Safety inspections (internal): monthly life safety equipment checks	3	3	3	3	12		
Safety inspections (external): cranes, fire extinguisher service, fire alarm testing, underground storage tanks	7	7	7	10	31		
Management Participation: Safety Committee meetings, audits	8*	6*	6*	7*	27		
	97 Covid-19 Weekly Call In Meetings						

Safety Metrics - Lagging Indicators

Indicator/ Formula	Source	FY 20/21 Q1	FY 20/21 Q2	FY 20/21 Q3	FY 20/21 Q4	FY 20/21 Totals	Standard measures
Recordable Incident Rate IR (running IR) Total# Injuries x 200K / Hrs. Worked	Cal- OSHA	3.5	3.75	4.6	3.9	3.9	~5.5
Lost Workday Case (LWC) Rate Total LWC x 200K / Hrs. Worked (per/qtr)	Cal- OSHA	0	3.75	2.25	0	1.5	1.6
Severity Rate Total Lost Days x 200k/ Hrs. Worked (per/qtr)	Cal- OSHA	0	18.8	0	0	4.7	~4.4
Experience Modifier (X-Mod-annual rate)	JPIA	0.84	0.78	0.78	0.78	0.78	<1.0 ideal
Citations issued	SCV Water	0	0	0	0	0	0 ideal

Vehicle Safety Metrics

Indicator	FY 20/21 Q1	FY 20/21 Q2	FY 20/21 Q3	FY 20/21 Q4	Totals
Vehicle related training sessions: Quarterly Driver Observation Training, Backing Safety, online training, tailgates	15	15	4	14	48
DMV Pull Program	0	0	0	0	0
DOT Driver Program: Positive drug/alcohol tests or citations	0	0	0	0	0
Vehicle related incidents (employee injuries)	2 (0)	0 (0)	1 (1)*	3 (0)	6(*1)
Vehicle related claims	0	0	1*	0	*1

Photos

