# ABOUT THE DROUGHT STATUS OF DROUGHT RESPONSE AND PERFORMANCE

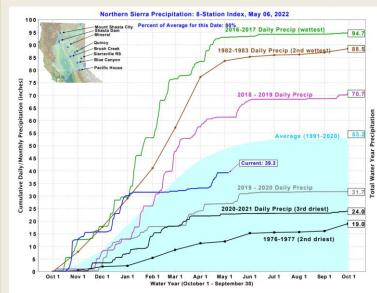
MATTHEW DICKENS, MPA SUSTAINABILITY MANAGER



Water Resources and Watershed Committee May 11, 2022 Item No. 5.2


## **PRESENTATION OVERVIEW**

- **1. REGULATORY STATUS**
- 2. SCV WATER DROUGHT READY
- 3. DEMAND PERFORMANCE
- 4. WATER SHORTAGE CONTINGENCY PLAN STATUS DISCUSSION



Northern Sierra Precipitation Index (5/6/2022)





# **REGULATORY STATUS**

## **STATE & LOCAL**

# **REGULATORY UPDATES**

#### **GOVERNOR EMERGENCY DECLARATIONS**

- > April 21, 2021 (2 Counties)
- May 10, 2021 (Extended to 41 Counties)
- > July 9, 2021 (Extended to 50 Counties & 15% Voluntary Conservation v. 2020)
- September 21-22 (State Water Resources Control Board Monthly Reporting)
- October 19, 2021 (Drought Emergency Extended to Include All Counties)
- January 4, 2021 (SWRCB Adopts Emergency Regulations)
- March 28, 2022 (Executive Order N-7-22)
- By May 25, 2022 (SWRCB to Consider Emergency Regulations)
- SCV WATER WATER SHORTAGE CONTINGENCY PLAN/WATER CONSERVATION AND WATER SUPPLY SHORTAGE ORDINANCE
- > April 26, 2022 (SCV Water Enacts Stage 2 WSCP and Ordinance)
- > 11/16/2021 (SCV Water Enacts Stage 1 WSCP and Ordinance)
- Conservation Program Uptake Increasing
- Drought Communication & Engagement Enhancements







# SCV WATER DROUGHT READY

**DROUGHT RESPONSE & COMMUNITY LEADERSHIP** 

# **SCV WATER – WSCP & ORDINANCE**



# WSCP STAGE 2- DROUGHT PROGRAMS

### **Conservation Programs:**

- Lawn Replacement Rebates
- Drought Ready Check-Ups
- Smart Controller Rebates
- HELP Rebates (HE Irrigation Improvements)
- Drip Conversion Rebates
- Irrigation Check-Ups
- Online Workshops
- Education Classes






# WSCP STAGE 2 – WATER WASTE RESTRICTIONS

#### **Restrictions:**

- Allowing Runoff
- Washing cars without hose nozzle
- Using water to wash down sidewalks, driveways, and hardscapes
- Irrigating during and within 48 hours of measurable rain (.25 inch)
- Using fountains without recirculating pump
- Watering turf on public medians






# WSCP STAGE 2 – WATERING RESTRICTIONS

#### **Restrictions:**

- Limits on Watering Days to 3 Day per Week Watering
  - Odd Addresses (M,W,F)
  - Even Addresses (T,Th,Sun)
  - No Watering on Saturdays
- Limits on Watering Station Run Times (Duration)
  - Two 5-minute cycles (10 minutes max)
- Watering Times (Time of Day)
  - Nov-Apr  $\rightarrow$  6 PM to 10 AM
  - May-Oct $\rightarrow$  8 PM to 9 AM





# SCV WATER DEMAND PERFORMANCE

NORMAL CONSERVATION & DROUGHT RESPONSE TARGETS

## LOCAL WEATHER STATISTICS

#### LOCAL ET & PRECIPITATION \*CIMIS 204

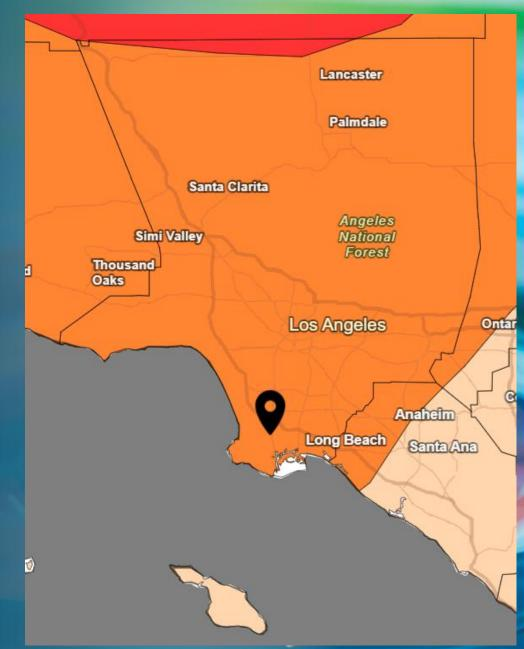


Evapotranspiration (2022 v. 2020)• Current Month $\rightarrow$  +30.6%• Year to Date $\rightarrow$  +29.2%

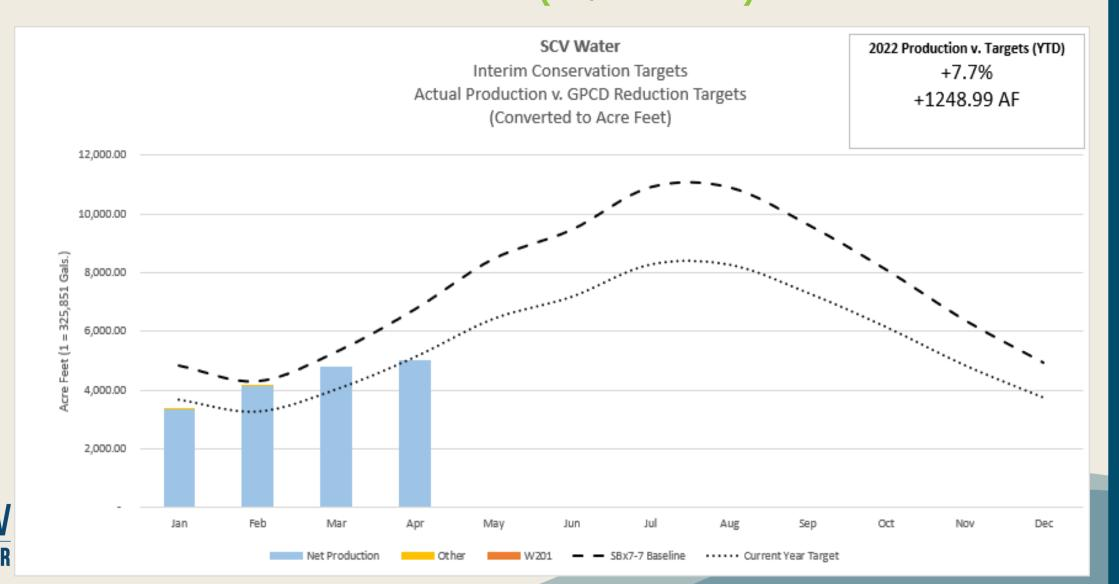
## Precipitation (2022 v. 2020) • Current Month $\rightarrow 0.16$ "

• Year to Date  $\rightarrow$  -77.7%

Temperatures (Avg. Max Air Temp)
April 2022 → 77.0
April 2020 → 73.2

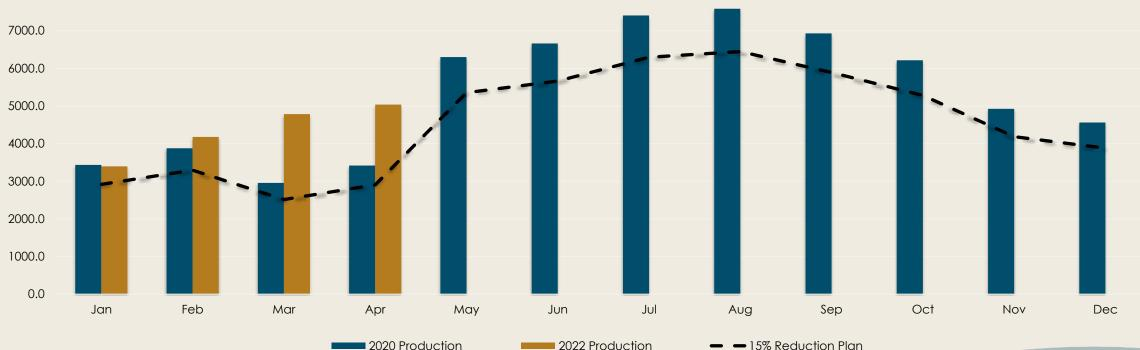


## INTERIM CONSERVATION TARGET – PERFORMANCE INTERIM WATER CONSERVATION TARGET (24% BY 2022)



# **DROUGHT CONSERVATION TARGET VOLUNTARY DROUGHT CONSERVATION TARGET (15% V. 2020)**

**SCV Water** Monthly Production vs. 15% Reduction Plan (Ac-ft)



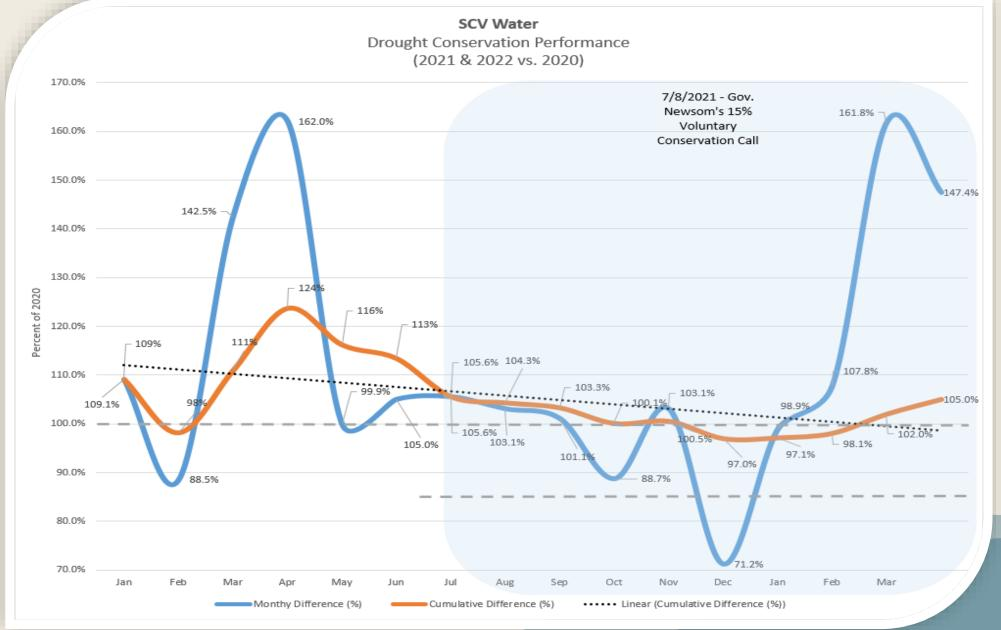
2022 Production

- 15% Reduction Plan



8000.0

# **DROUGHT CONSERVATION TARGET**





# **DROUGHT CONSERVATION TARGET**

## **SCV Water** (Monthly Progress)

Progress Towards 15% Savings		Region Type	S	elect months
		Hydrologic Region 🔹		(Multiple values)
Region 2	December	January	February	Cumulative
Central Coast	-15.6%	3.7%	2.5%	-5.7%
Colorado River	-5.8%	19.0%	3.2%	-1.8%
North Coast	-8.4%	0.5%	-5.9%	-14.5%
North Lahontan	-9.4%	6.3%	-0.2%	-9.4%
Sacramento River	-13.3%	6.3%	6.7%	-7.9%
San Francisco Bay	-12.8%	-1.5%	-4.6%	-10.5%
San Joaquin River	-11.9%	7.2%	0.9%	-4.5%
South Coast	-18.4%	1.7%	-0.2%	-4.6%
South Lahontan	-8.8%	9.0%	-10.4%	-4.2%
Tulare Lake	-12.2%	0.2%	-3.3%	-4.4%
Statewide	-15.7%	2.6%	-0.5%	-5.8%

Source: State Water Resources Control Board (2/8/2022)



Month	Diff. (%)	Cum. (%)
Jul.	+5.6%	+5.6%
Aug.	+3.1%	+4.1%
Sep.	+1.1%	+3.3%
Oct.	-11.3%	+0.1%
Nov.	+3.1%	+0.5%
Dec.	-29.0%	-3.0%
Jan.	-1.1%	-2.9%
Feb.	+7.8%	-1.9%
Mar.	+61.8%	+2.0%
Apr.	+47.4%	+5.0%

# ACTIONS & NEXT STEPS ON THE RADAR

# **ACTIONS & NEXT STEPS**

- APRIL/MAY SWRCB ACTIVITIES (STAGE 2 REQUIREMENT & NON-FUNCTIONAL TURF)
- MAY STAGE 2 DROUGHT BULLETIN
- MAY- INCREASE IN COMMUNITY ENGAGEMENT, PERFORMANCE COMMUNICATIONS, CONSERVATION MESSAGING
- MAY/JUNE DROUGHT READY VIDEOS
- CONTINUED PERFORMANCE MONITORING & ADAPTIVE MANAGEMENT



# Q&A

# SCV WATER DROUGHT RESPONSE AND DEMAND PERFORMANCE